PATCH AND PA CHILD ABUSE INSTRUCTIONS for OER Programs



Penn Medicine Office of Outreach, Education, & Research

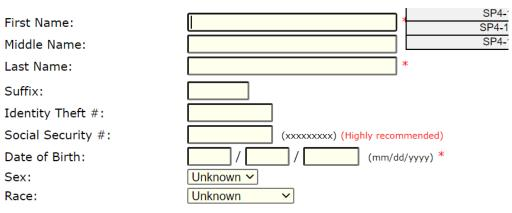
<u>Please login to this site:</u> <u>https://epatch.pa.gov/TandCVolunteer</u>

- 1. Select **NEW RECORD CHECK** (Volunteers only)
- 2. Volunteer Organization Name is University of Pennsylvania
- 3. Volunteer Organization Phone Number is 215-573-9785
- 4. Enter your current address and email

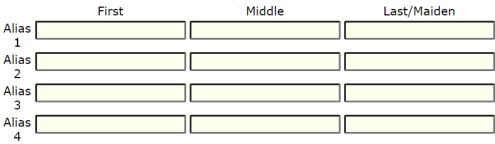
Enter your personal info – Click Proceed



Enter again, no need to submit SSN



Aliases and/or Maiden Name



Click Finished

Click Submit

Enter This Request

View Queued Record Check Requests(1)

Finished Cancel

Subject Name 🔶	Identity Theft # 🛛 🌩	SSN \$	Date of Birth 🔶	Race 🗘	S
lesovitz,jess			09/26/1979	U	U
One item found.					

Add Request Cancel Submit

Home | Record Check | Help | Privacy Policy | PA State Police Home Page

Click on Control # - Download Document – Save as a PDF (Lastname_Firstname_ClearanceType) Email to <u>psom-outreach@pennmedicine.upenn.edu</u> with PA Child Abuse Clearance

	Red	cord Check Requests	
Control # 🗢 🌩	Subject Name 🔶	Date of Request 🔶	Status
R23906438	lesovitz,jess	08/04/2020 12:28 AM	No Record
One item fo	und.		

Please tell us about your experience using PATCH by completing this short survey! Click here for information.

PA CHILD ABUSE INSTRUCTIONS

If the child you would like to report on is in immediate danger, please call 911 immediately.

<u>Please login to this site:</u>

https://www.compass.state.pa.u s/cwis/public/home

1. Click – Create Individual Account

2. If you have an account already, please login with your Keystone ID and password. If you can't remember your Keystone ID and have done this before, search your email for it. You can always reset your password if needed.

Child Welfare Portal

Our service provides a means for individuals to apply for PA Child Abuse History Clearance online and for mandated reporters to report child abuse in Pennsylvania.

INDIVIDUAL LOGIN CREATE INDIVIDUAL ACCOUNT

Organizations can manage PA Child Abuse History Clearances online for their employees and volunteers

VICTOR ORGANIZATION LOGIN CREATE ORGANIZATION ACCOUNT



Click - Next

Welcome!

The Commonwealth of Pennsylvania is improving how it provides online services to citizens! Several state agencies are working together to allow you to establish a Keystone ID which creates a single way to access several different state programs. Currently, the Keystone ID that you create and manage here can be used for:

Child Welfare Portal

Users of the Child Welfare Portal can apply for a Pennsylvania child abuse history clearance or submit child abuse referrals.

SERS' Online Member Services

Members of the State Employees' Retirement System can get statements, run estimates, and more.

Disaster Training Registration

The Disaster Training Registration allows Individuals to search for and attend courses related to disaster situations.

COMPASS

COMPASS is an online application for Pennsylvanians to apply for many health and human service programs.

Child Support

Clients can apply for support services and view information about their support cases on the Child Support Website.

If you already have signed into any of these programs, you do not need to create another one now. Simply use the user name and password you've already established to access all of these services. Keep in mind that if you change your password or any other profile information in any one of these programs, the changes you make will apply to all programs that use the Keystone ID.

Keep an eye out for the Keystone ID sign-in on more state websites in the future. It's just another way the Commonwealth of Pennsylvania is working to serve you better.



Remember Keystone ID

Create Keystone ID: Profile Information

	1 🖒 General Information	2 🔶 Profile Information
= Required		
To create a new	Keystone ID, please provide the t	following information:
Keystone ID	JGPLesovitz	(must be 6 to 64 characters)
• First Name	Jessica	
• Last Name	Pepino	
• Date Of Birth	09/26/1979	(MM/DD/YYYY)
• E-mail	lesovitz@upenn.edu	
Confirm E-mail	lesovitz@upenn.edu	
Security Question Tips Choose questions for which yo	u will easily recall the answers; do not write down the ques (\$#%@) and punctuation (" ,) in your answers. tion more than once.	• security questions. These questions will be used if you forget yo tions and answers, as this undermines their usefulness as a security tool.
Security Question	Please select a security question	v

Confirmation – Check your email

Copy Temporary Password

Thank you for creating a Keystone ID with the Commonwealth of Pennsylvania. Your temporary password is:

hxM4V%5Pv4

Check your e-mail for your temporary password!

You have successfully created a Keystone ID and a temporary password has been e-mailed to you. For the safety of your personal and financial information, you cannot begin working until you retrieve this temporary password and sign back in to the system. You need to use this temporary password the first time you sign in. When you sign in for the first time, you will be required to create a personal password for future use.

Please close this browser window and login to your application.

Please note that the password provided is system generated and can be easily mis-typed. We suggest copying the password from the e-mail and pasting it into the password field. To do this:

- Highlight the password, right click and choose Copy.
- Click in the Password field, right click and choose Paste.

If the child you would like to report on is in immediate danger, please call 911 immediately.

Please login **BACK** into this site:

https://www.compass.state.pa. us/cwis/public/home

1. Click – Individual Login

Child Welfare Portal

Our service provides a means for individuals to apply for PA Child Abuse History Clearance online and for mandated reporters to report child abuse in Pennsylvania.

INDIVIDUAL LOGIN CREATE INDIVIDUAL ACCOUNT

Organizations can manage PA Child Abuse History Clearances online for their employees and volunteers



Click – Access My Clearances

Click – Continue

What Would You Like To Do Today?

Please select which account you would like to access.

ACCESS MY CLEARANCES

ACCESS MY REFERRALS

WARNING

You are entering a secure government website for the purpose of requesting a **Pennsylvania Child Abuse History Clearance**. By entering this site, you certify that you have read and understand the above guidelines and legislation.

Note

If your web browser prompts you to accept a security certificate, you must accept it to proceed.

WARNING!

US GOVERNMENT SYSTEM and DEPARTMENT OF HUMAN SERVICES.

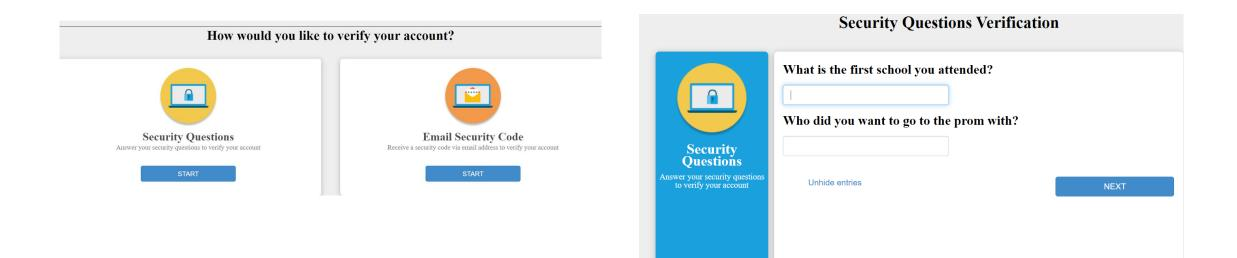
Unauthorized access prohibited by Public Law 99-474 "The Computer Fraud and Abuse Act of 1986". Use of this system constitutes CONSENT TO MONITORING AT ALL TIMES and is not subject to ANY expectation of privacy.

- 1. Username Enter your Keystone ID
- 2. Paste your Temporary Password sent by PA.Gov



Click – Security Question

Answer the Questions



- 1. You will now create your Permanent Password
- 1. Please read the required guidelines

DO NOT FORGET YOUR PASSWORD

Alert:	Please change your current pass	sword before continuing.
= Required		
ser ID		JGPLesovitz
rst <mark>N</mark> ame		jessica
st Name		Lesovitz
assword		
onfirm Pa	ssword	
	ne security, the Commonwealth of characters long.	Pennsylvania requires passw
itain at least (
	one upper case letter.	
	one lower case letter. one special character, such as @&*%\$^.	
	ny of your user name, your first name, or	vour last name

Set Permanent Password

PA Child Abuse

Please login **BACK** into this site:

https://www.compass.state.pa.us/cwis/public/home

- **1.** Click Individual Login
- 2. Click Access My Clearances
- 3. Click- Continue
- 4. Log in with Keystone ID and permanent password
- **5. Click-** Create Clearance Application
- 6. Click- Begin
- 7. Application Purpose: Your purpose for the search is <u>Volunteer</u>. Volunteer Category: Select <u>Other</u>. Agency Name: <u>University of Pennsylvania</u>
- 8. Continue completing the rest of the application. Once you submit the application you will receive a confirmation email with your e-clearance ID number and the email will state that you will receive the results in approximately 14 days. You can see the results when they are ready by logging back into your account and clicking on your completed application's e-Clearance ID (link with eyeglasses next to it). If you have any questions, concerns or issues you can always contact Brandon Harris, Administrative Coordinator, Recruitment and Staffing in the Division of Human Resources at 215-518-1017 or <u>brandoah@upenn.edu</u>.

Submitting PATCH & PA Child Abuse Clearances

Save documents (Lastname_Firstname_ClearanceType) in PDF if possible and Email to psom-outreach@pennmedicine.upenn.edu